


Contents

DRC Series Overview	38
Part Numbering System	38
Connector Styles	38
Dimensions	39
Mating	39
Configurations	40
Accessories	41-42

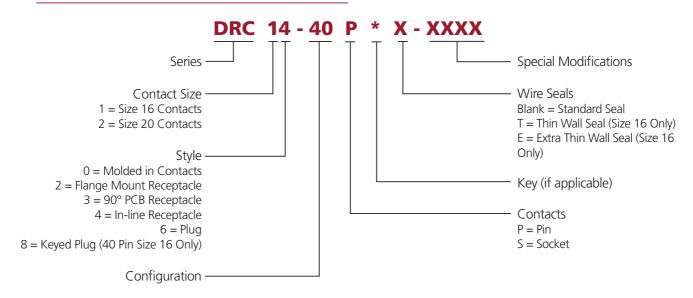


DRC Series Overview

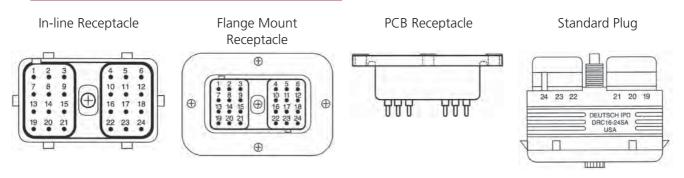
The environmentally sealed DRC Series is a rectangular connector series that offers insert arrangements of 24, 40, 50, 60, 64, 70, and 76 cavities and accepts size 12, 16, and 20 contacts. Several mounting options are available including in-line, flange mount, and PCB mount.



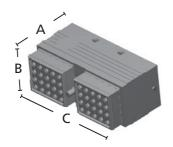
Part Numbering System

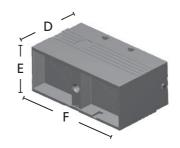


Connector Styles



Dimensions





	DRC Plug		DRC Receptacle			
Cavity	Overall Length A	Overall Height B	Overall Width C	Overall Length D	Overall Height E	Overall Width F
24 (sz. 20)	1.435 (36.45)	1.244 (31.60)	2.004 (50.90)	1.785 (45.34)	1.500 (38.10)	3.104 (78.84)
24 (sz. 16)	1.600 (40.64)	1.148 (29.16)	2.100 (53.34)	1.742 (44.25)	1.202 (30.53)	2.154 (54.71)
38	1.435 (36.45)	1.274 (32.36)	2.700 (68.58)			
40 (sz. 20)	1.380 (35.05)	1.244 (31.60)	2.700 (68.58)	1.785 (45.34)	1.500 (38.10)	3.800 (96.52)
40 (sz. 16)	1.597 (40.56)	1.202 (30.53)	2.868 (72.85)	1.699 (43.15)	1.202 (30.53)	2.908 (73.86)
50	1.435 (36.45)	1.408 (35.76)	2.700 (68.58)		1.987 (50.47)	3.094 (78.59)
60	1.435 (36.45)	1.448 (36.78)	2.700 (68.58)		2.161 (54.89)	3.094 (78.59)
64				1.785 (45.34)	1.500 (38.10)	5.866 (149.00)
70	1.643 (41.73)	1.421 (36.09)	4.094 (103.99)	1.757 (44.63)	1.421 (36.09)	4.094 (103.99)
76				1.115 (28.32)	1.827 (46.41)	5.686 (144.42)

Dimensions are for reference only.

■ Mating Criteria

The DEUTSCH DRC Series plugs are keyed to provide positive alignment and to prevent mis-mating.

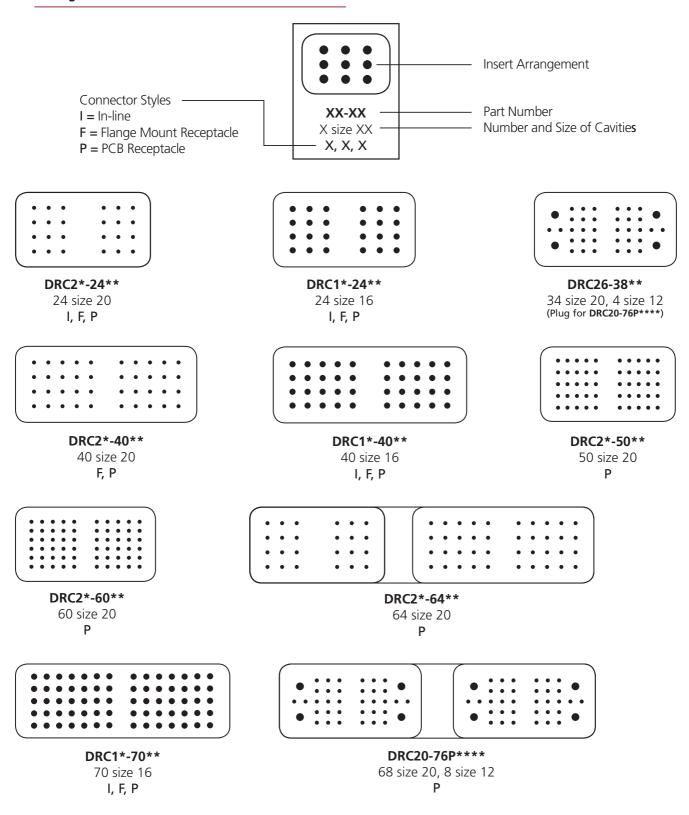


Notice

(2.83-3.16 N.M.).

DRC Series

Configurations



Accessories

Several accessory items are available to complement the connectors including boots, gaskets, backshells, and wire routers. Accessories are designed to complete the application and meet a wide array of design requirements such as providing additional protection and offering increased aesthetics.

Backshells

The DEUTSCH DRC Series backshells are designed to snap onto the back of the connectors and accept convoluted tubing. The rigid, durable backshells offer a high level of protection, provide strain relief, and improve aesthetics.

Backshells and Wire Routers

backsilelis alid Wile Routers			
Connector Cavities	Part Number	Description	
38	0528-003-3805	90° backshell to the side, plug	
38	0528-004-3805	90° backshell, plug	
38	0528-005-3805	90° low profile backshell, plug	
40	0515-015-4005	Wire router, plug	
50	0528-001-5005	90° backshell, plug	
60	0528-002-6005	90° backshell, plug	
60	0528-007-6005	90° backshell to the side, plug	
70	0515-029-7005	Straight wire router, plug	
70	0515-031-7005	Straight wire router, plug or receptacle,	
70	0528-006-7005	Straight backshell, plug or receptacle, requires two halves and wire router	
70	0528-012-7005	90° backshell to the side, plug or receptacle, without tubing rib	
70	0525-013-7005	90° backshell to the side, plug or receptacle, with tubing rib	



■ Boots



Boots provide a professional looking finishing touch for DEUTSCH DRC Series connectors. Made of durable plastisol, these slip-on boots are not only aesthetically appealing, but also provide increased protection from dirt, paint overspray, and pressure washing. The plastisol boots are rated from -20° F to +212° F and offer a slip-on design making installation quick and easy.

Boot



Part Number	Description
DRC24-BT	24 way boot, size 16 contact arrangements, black
DRC26-24BT	24 way boot, size 20 contact arrangements, black
DRC40-BT	40 way boot, size 16 contact arrangements, black
DRC40-BT-90DEG	40 way boot, size 16 contact arrangements, 90° bend, black
DRC26-40BT	40 way boot, size 20 contact arrangements, black
DRC70-BT	70 way boot, size 16 contact arrangements, black

^{*}Distorting the boots can lessen their longevity

DRC Series

Gaskets



Moisture, dirt, salt, sand, and road debris can all work their way into electrical panels through unsealed mounting flanges. Rated to operate in environments from -70°F to +225°F, these rugged high quality neoprene gaskets form a tight seal between the panel face and connector flange to help keep out destructive elements. The gaskets have a thickness of .125" and meet the UL-94-HBF, Mil-R-6130C, and FMVSS-302 flammability specifications.



Gasket P/N	Connector P/N
DRC24-GKT	DRC12-24P**
DRC40-GKT	DRC12-40P**
DRC70-GKT	DRC12-70P**